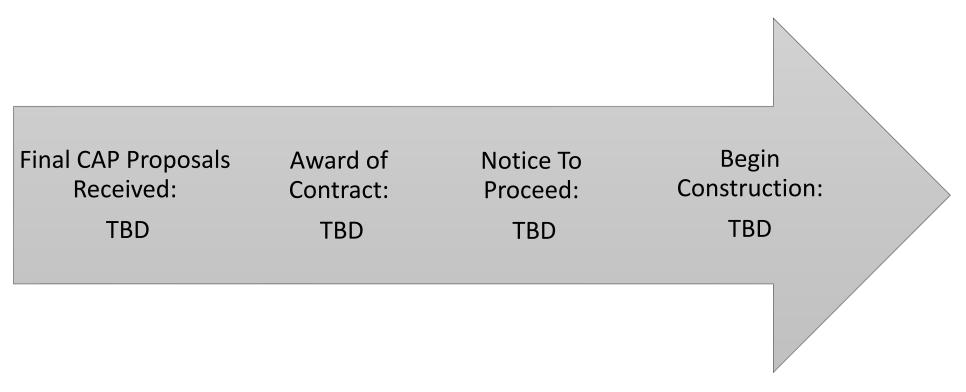


# I-70 Floyd Hill Central Section Project Dashboard

This document provides monthly progress and financial updates on current CDOT projects.

### **Key Dates**

The following image shows the progression of the key project dates.



1

Final CAP Proposals Received: TBD

Award of Contract: TBD

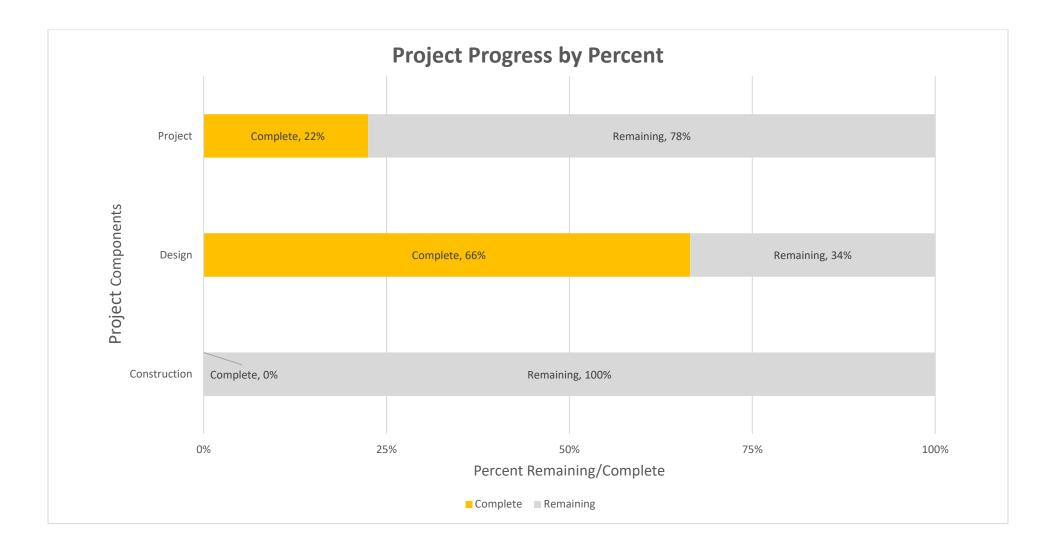
Notice To Proceed: TBD

Begin Construction: TBD



### **Project Progress by Percent**

The following Bar chart shows the percent complete and remaining for the overall project, design, and construction.



Overall Project: 22% Complete, 80% Remaining

Design: 66% Complete, 34% Remaining

Construction: 0% Complete, 100% Remaining



## **Important Financial Contract Information**

The following Bar chart shows the projects payments vs remaining amount, total current contract value and change orders to date, and contract's bid amount.



Initial Design Contract Value: \$19.73 Million

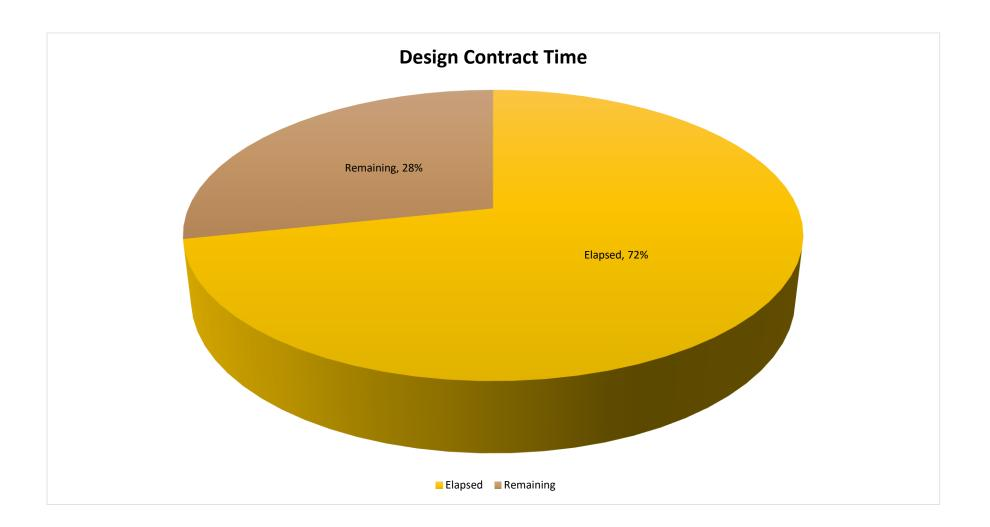
Design Payments to date: \$18.85 Million, Payments remaining \$7.89 Million

Current Design Contract Value: \$26.73 Million, Total Change Orders to Date: \$7 Million



### **Contract Time**

The following pie chart shows total contract time, contract elapsed time, and contract remaining time.



Total Design Contract time: 596 days Elapsed Design Contact time: 427 days, 72% Design Contract Time Remaining: 169 days, 28%