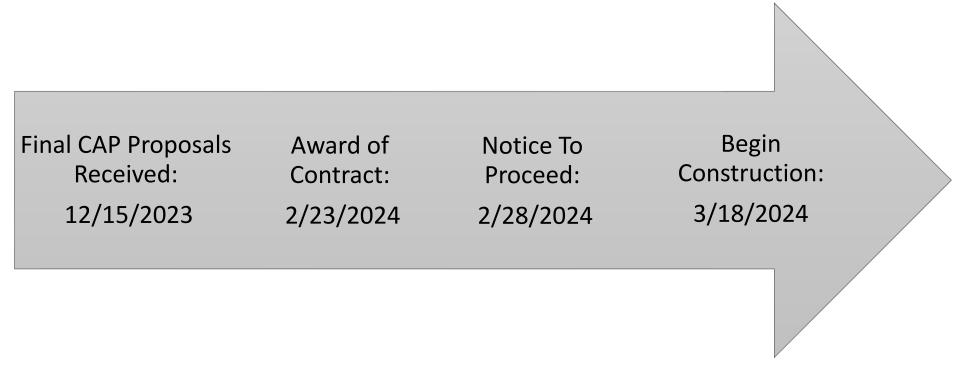


I-70 Floyd Hill West Section Project Dashboard

This document provides monthly progress and financial updates on current CDOT projects.

Key Dates

The following image shows the progression of the key project dates.



1

Final CAP Proposals Received: 12/15/2023

Award of Contract: 2/23/2024

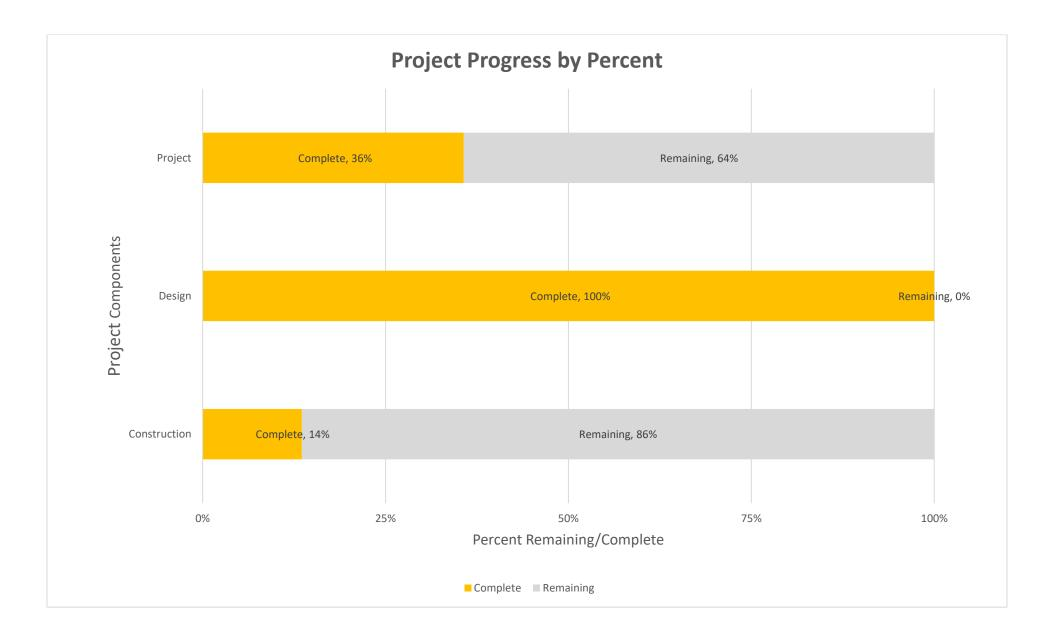
Notice To Proceed: 2/28/2024

Begin Construction: 3/18/2024



Project Progress by Percent

The following Bar chart shows the percent complete and remaining for the overall project, design, and construction.



Overall Project: 36% Complete, 64% Remaining

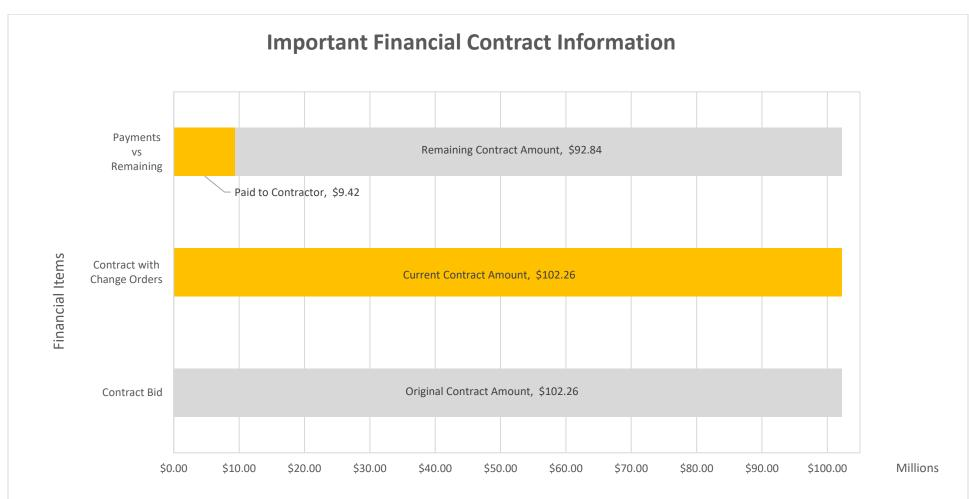
Design: 100% Complete, 0% Remaining

Construction: 14% Complete, 86% Remaining



Important Financial Contract Information

The following Bar chart shows the projects payments vs remaining amount, total current contract value and change orders to date, and contract's bid amount.



Cost in Million Dollars

Initial Contract Value: \$102.26 Million

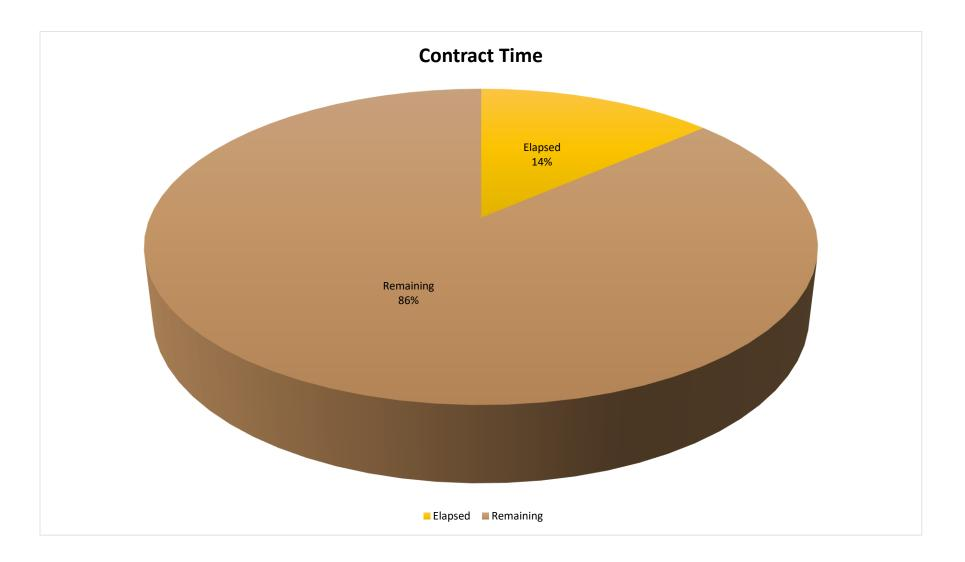
Payments to date: \$9.42 Million, Design Payments remaining: \$92.84 Million

Current Contract Value: \$102.26 Million, Total Change Orders to Date: \$0



Contract Time

The following pie chart shows total contract time, contract elapsed time, and contract remaining time.



Total Design Contract time: 1584 days

Elapsed Contact time: 215 days, 14%

Contract Time Remaining: 1369 days, 86%