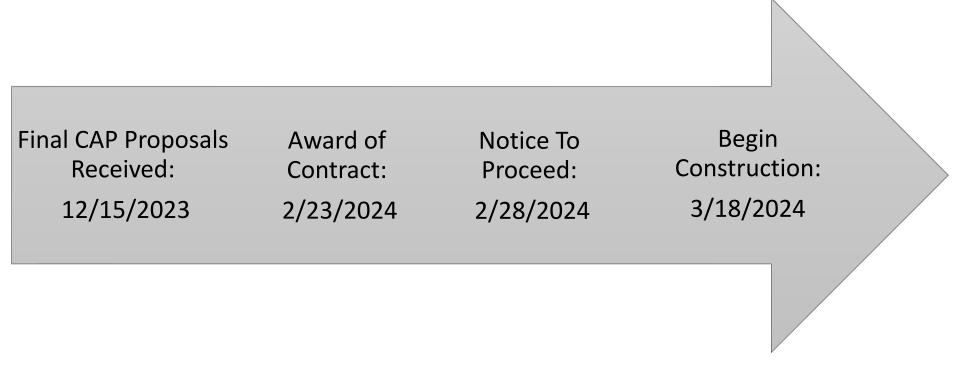


# I-70 Floyd Hill West Section Project Dashboard

This document provides monthly progress and financial updates on current CDOT projects.

#### **Key Dates**

The following image shows the progression of the key project dates.



1

Final CAP Proposals Received: 12/15/2023

Award of Contract: 2/23/2024

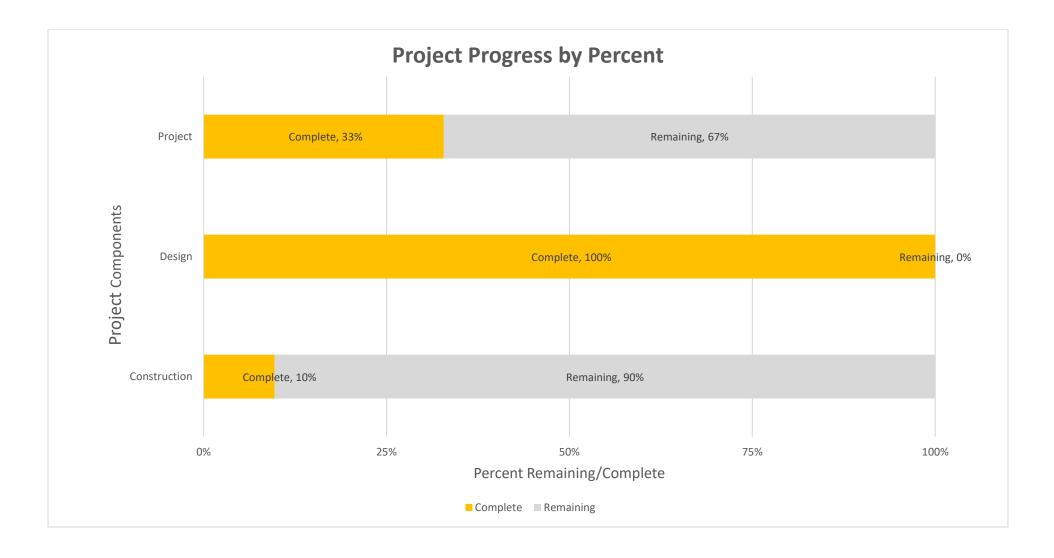
Notice To Proceed: 2/28/2024

Begin Construction: 3/18/2024



## **Project Progress by Percent**

The following Bar chart shows the percent complete and remaining for the overall project, design, and construction.



Overall Project: 33% Complete, 67% Remaining

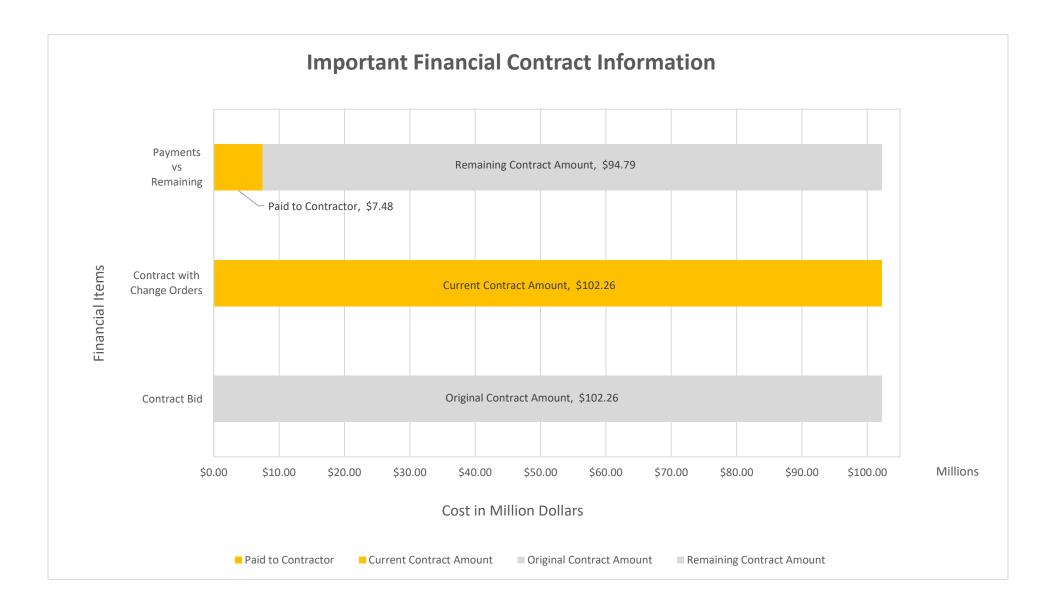
Design: 100% Complete, 0% Remaining

Construction: 10% Complete, 90% Remaining



# **Important Financial Contract Information**

The following Bar chart shows the projects payments vs remaining amount, total current contract value and change orders to date, and contract's bid amount.



#### Initial Contract Value: \$102.26 Million

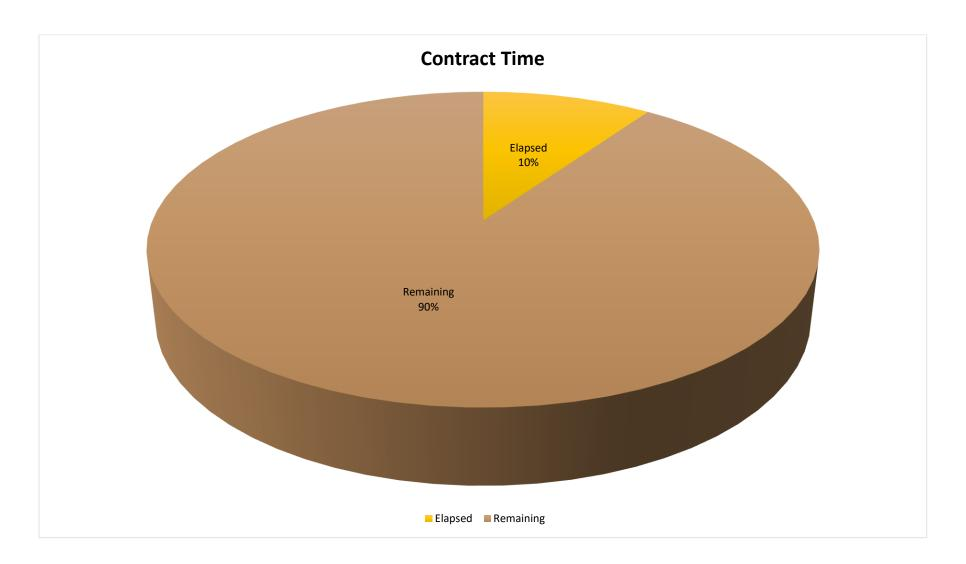
Payments to date: \$67.48 Million, Design Payments remaining: \$94.79 Million

Current Contract Value: \$102.26 Million, Total Change Orders to Date: \$0



## **Contract Time**

The following pie chart shows total contract time, contract elapsed time, and contract remaining time.



Total Design Contract time: 1584 days

Elapsed Contact time: 154 days, 10%

Contract Time Remaining: 1430 days, 90%